

DESCRIPTION

Designer Series[™] 2-Station Wall-Mounted Gradient Sink.

DETAILS

Material: Corian or QuartzWidth: 60" (1,524mm)

FEATURES

Two Station Lavatory System with the following features:

- Dimensions: 60" x 22" x 5"
- A monolithic console available in Corian or quartz
- ADA compliant if Installed properly
- Multiple mounting options
- Basins can be sized to project requirements
- Many customization options see architectural worksheet for all options
- Easy installation
- Pairs great with Sloan faucets and soap dispensers

COLORS

- For a complete list of Corian® colors: http://www.corian.com/-colors-of-corian-r-
- For a complete list of Corian® quartz colors: http://www.corianquartz.com/-colors-of-zodiaq-r-

SUGGESTED FAUCETS

This sink is compatible with BASYS® faucets.

VIDEOS



Sink Configurator



COMPLIANCES & CERTIFICATIONS







IGC156

(ADA Compliant, cUPC Certified, BAA Compliant, IGC156)

RECOMMENDED SPECIFICATION

Sloan Designer Series Sink model no. DSG 8X000 Gradient Style Sink. Product to be fabricated out of Corian or quartz. Sloan automated sensor faucet. Sloan sensor operated foam soap dispenser. Sink design to be ADA compliant and IAPMO certified. Supplied with angle brackets or enclosure.

DOWNLOADS

- DSG-80000 Installation Instructions
- Additional Downloads

NOTES

All information contained within this document subject to change without notice.

Many customization options – see architectural worksheet for all options

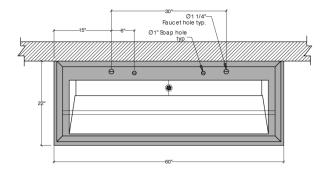
Find a compatible faucet for this sink. Find a matching soap dispenser for this sink.

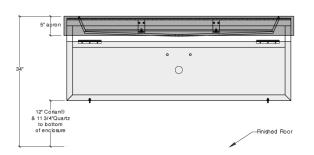
WARRANTY

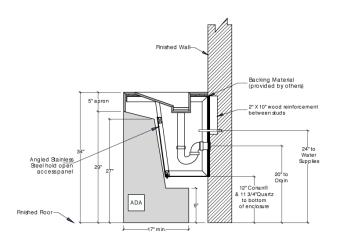
View Warranty Information



ROUGH-IN







Phone: 800.982.5839 • Fax: 800.447.8329 • sloan.com