





The finishing touch to any commercial restroom

Every element in the creative journey is thoughtfully considered as your vision becomes a reality. From the space to the materials, colors and textures, each piece can spark a moment of inspiration.

That's why we've created a range of special finishes for every environment, including graphite, brushed nickel, brushed stainless and polished brass, in addition to our standard polished chrome. Let Sloan put the finishing touch on your commercial restroom design.

Sloan's proprietary Physical Vapor Deposition (PVD) special finish process enhances our products' resistance to chemicals and abrasion by bonding the finish at the molecular level. This innovative technology is an essential solution for curved and angled products that are difficult to coat. When compared to powder coating or immersion processes that are typically used, the durability of PVD ensures a long-lasting finish that will stand up to commercial use.




Graphite

Lead by design with our new graphite.

Set the tone for modern sophistication. The graphite finish can create a unique, high-contrast palette that's sure to leave an impression.

Sloan is the only commercial manufacturer offering a graphite PVD finish.





Brushed Nickel







Enhance your environment with brushed nickel.



Brushed nickel finish brings an element of comfort to any commercial restroom and accommodates a variety of design aesthetics. Because it doesn't show fingerprints or water marks, brushed nickel is perfect for any high-traffic environment.

Shown: SloanStone* ELGR-82000 Gradient Sink with EAF-250 Faucet and ESD-2000 Soap Dispenser, G2 8186 Sensor Flushometer with SU-7409 Designer Urinal, Sloan Optima Air™ Hand Dryer.

Opposite, top: **CX 8198** Sensor Flushometer with **SU-7419** Designer Urinal, **Sloan Optima Air** Hand Dryer.


Opposite, middle: **EFX-250** Faucet and **ESD-500** Soap Dispenser and **Designer Series™ DSG-82000** Gradient Sink.

Opposite, bottom: **Royal* 111** Manual Flushometer with **ST-2459** Wall Hung Water Closet.



Refine your design with brushed stainless.

Create a classic restroom experience that won't tarnish over time. The brushed stainless finish hides most fingerprints and water marks, keeping your restroom clean no matter the environment.












Shown above, left: **Designer Series™ DSG-82000**Gradient Sink with **EAF-250** Faucet and **ESD-2000**Soan Dispenser

Shown above, right: **Designer Series DSOF-82000**Open Front Sink with **EFX-250** Faucet and **ESD-500**Soap Dispenser.

Shown right: **Designer Series DSVR-84000**Vessel Sink with **BASYS* EFX-100** Faucet, **CX 8198**Flushometer with **SU-7019** Small Urinal.

Make a bold statement with polished brass.

Create the air of high-end style and transform your space with polished brass. This finish is luxurious, warm and will catch the eye of everyone who walks in the room. With a touch of gold, the polished brass finish will elevate the design in any environment.





A bright finish to create a sleek, clean commercial restroom, our standard finish is easy to maintain and is a practical solution to suit all projects.

Shown: Designer Series™ DSG-88000 Gradient Sink with
Combination ESD-1501 (EAF-150 Faucet and ESD-1500 Soap
Dispenser), Royal* 186 Flushometer with SU-7009 Urinal, Sloan*
XLERATOR* Hand Dryer.

Opposite top: **Designer Series DSG-82000** Gradient Sink with **Combination ESD-801** (EBF-85 Faucet and ESD-800 Soap Dispenser).

Opposite, middle: **Designer Series DSWD-82000** Weir Deck Sink with **Combination ESD-701** (EAF-750 Faucet and ESD-700 Soap Dispenser).

Opposite, bottom: **G2 8111** Sensor Flushometer with **ST-2459** Wall Hung Water Closet.

Polished Chrome

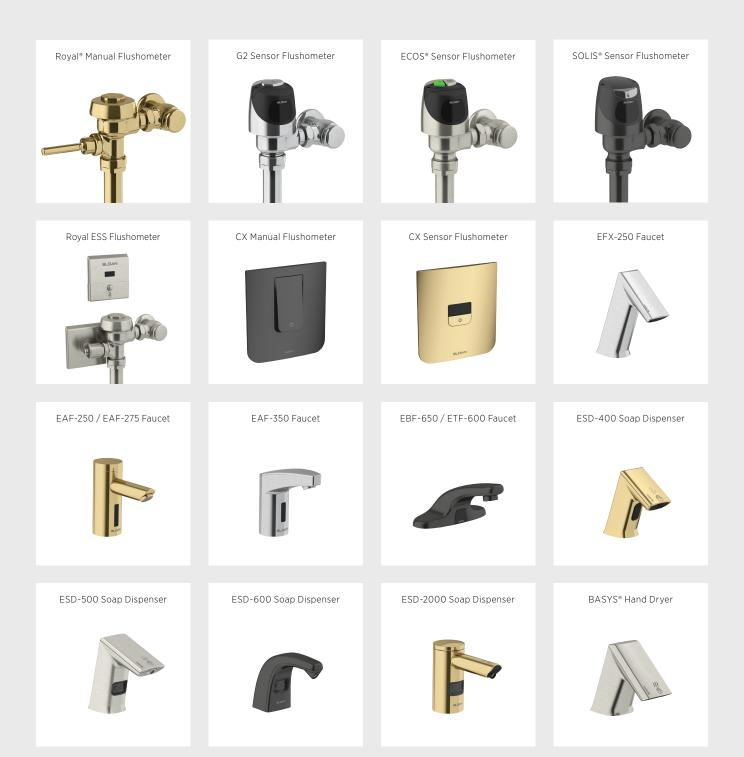






Highlight your design with polished chrome.

Finishes for a full range



of products

Flushometers	Graphite	Brushed Nickel	Brushed Stainless	Polished Brass	Polished Chrome
Royal® Manual Flushometer (111, 186)	•	•	•	•	•
G2 Sensor Flushometer (8111, 8186)	•	•	•	•	•
ECOS® Sensor Flushometer (8111, 8186)	•	•	•	•	•
SOLIS® Sensor Flushometer (8111, 8186)	•	•	•	•	•
Royal ESS Hardwired Flushometer (111, 186)	•	•	•	•	•
CX Manual Flushometer (158, 198)	•	•	•	•	•
CX Sensor Flushometer (8158, 8198)	•	•	•	•	•
Faucets					
EFX-250	•	•	•	•	•
EAF-250	•	•	•	•	•
EAF-275		•	•	•	•
EAF-350	•	•	•	•	•
EBF-650 / ETF-600	•	•	•	•	•
Soap Dispensers					
ESD-400	•	•	•	•	•
ESD-500	•	•	•	•	•
ESD-600	•	•	•	•	•
ESD-2000	•	•	•	•	•
Deck-mounted Hand Dryers					
BASYS® Hand Dryer (for AER-DEC® only)	•	•	•	•	•
Wall-mounted Hand Dryers (not shown)	Graphite	Brushed Nickel	Matte White	Polished White	Polished Chrome
EHD-501 / EHD-502 / EHD-501-ECO / EHD-502-ECO	•	•	•	•	•
EHD-701 / EHD-702		•			



Water Connects Us®

World Headquarters

Franklin Park, IL 60131 U.S.A.

800.982.5839

Follow Sloan

- f/sloanvalvecompany
- **y** @sloan_valve
- @ @sloan_valve
- p /sloan_valve
- in /sloan-valve-company

Cover: CX 8158 Sensor Flushometer with ST-2469 Water Closet, AER-DEC* Integrated Sink System with BASYS* EFX-250 Sensor Faucet, ESD-500 Soap Dispenser and BASYS Hand Dryer for AER-DEC only.