INSTALLATION INSTRUCTIONS





SG-7019 Compact Rear Inlet Urinal

BEFORE YOU BEGIN

WARNING: Risk of personal injury or product damage. Handle with care.

- Vitreous China can break or chip if the bolts and nuts are over-٠ tightened, or if the product is handled carelessly.
- Observe all local plumbing and building codes. .
- Check for any damage to the new uringly before installation.
- Make sure the wall is strong enough to support the new urinal prior to installation. Reinforce or install a urinal carrier if necessary.

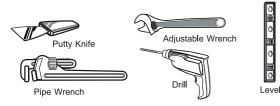
√ Minimum Flowing Pressure: 25 PSI



if new urinal is not installed quickly. A temporary fix: place a rag in

the waste pipe hole.

RECOMMENDED TOOLS AND MATERIALS:-



INSTALLATION GUIDELINE

 FOR BEST PERFORMANCE OF YOUR SLOAN® URINAL, USE SLOAN® **TRUFLUSH FLUSHOMETERS**





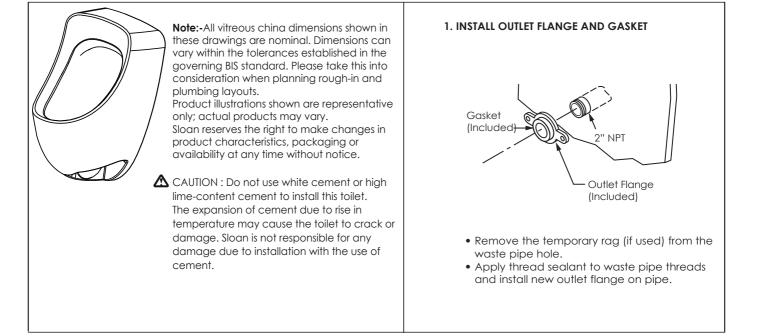
Hacksaw



Phillips Screwdriver

Regular Screwdriver

Tape Measure



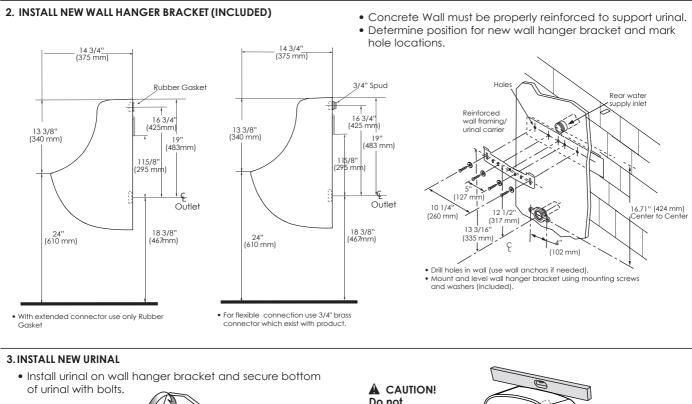
Silicone

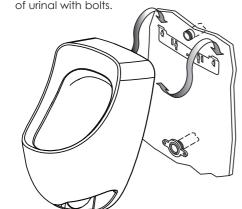
Channel Lock Pliers



SLOAN INDIA PRIVATE LIMTED 344, PHASE-II, UDYOG VIHAR, GURGAON 122015 Phone: (+91) 124-601333 Toll Free: 1800.123.3080 | customercare@sloan.in | sloan.com Copyright © 2021 Sloan. All rights reserved.

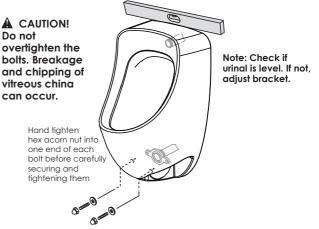
INSTALLATION GUIDELINE





4. COMPLETING THE INSTALLATION

- Install flush valve(not included) to manufacturer's installation instructions.
- Turn on water supply valve.
- Flush urinal a few times and check all connections for water seepage.
 Use Silicon on urinal perimeter where urinal meets the wall surface to
- provide a suitable hygienic seal.



5. CARE AND CLEANING OF VITREOUS CHINA:-

• Clean urinals with a cleaner safe for vitreous china . Spray and wipe clean using soft cloth. Soft abrasive cleaners may be used to remove stains.

Note: Product illustrations shown are representative only; actual products may vary.

LIMITED WARRANTY

Sloan Valve Company warrants its vitreous china products to be made of first class materials, free from defects of material or workmanship under normal use and to perform the service for which they are intended in a thoroughly reliable and efficient manner when properly installed and serviced, for a period of five years from date of purchase. During this period, Sloan Valve Company will, at its option, repair or replace any part or parts which prove to be thus defective if returned to Sloan Valve Company, at customer's cost, and this shall be the sole remedy available under this warranty. No claims will be allowed for labor, transportation or other incidental costs. This warranty extends only to persons or organizations who purchase Sloan Valve Company's products directly from Sloan Valve Company for purpose of resale.

THERE ARE NO WARRANTIES WHICH EXTEND BEYOND THE DESCRIPTION ON THE FACE HERE OF. IN NO EVENT IS SLOAN VALVE COMPANY RESPONSIBLE FOR ANY CONSEQUENTIAL DAMAGES OF ANY MEASURE WHATSOEVER. NOTE: IN NO EVENT SHALL THE SLOAN VALVE COMPANY BE LIABLE FOR INCIDENTAL DAMAGES, RESULTING FROM IMPROPER INSTALLATION, OR FOR DAMAGES CAUSED BY NEGLECT, ABUSE OR ALTERATION.



SLOAN INDIA PRIVATE LIMTED 344, PHASE-II, UDYOG VIHAR, GURGAON 122015 Phone: (+91) 124-601333 Toll Free: 1800.123.3080 | customercare@sloan.in | <u>sloan.com</u> Copyright © 2021 Sloan. All rights reserved.