

# **OPTIMA® SENSOR FAUCET** ETF-880-4-PLG-TEE-CP-0.5GPM-MLM-FCT

(General Model Name: ETF880-4-P CP ELECTRONIC FAUCET) **Discontinued** 

# **CODE NUMBER**

3365013

#### DESCRIPTION

4" Trim Plate, Plug Adapter Power Supply, Back-Check Tee, Polished Chrome Finish, 0.5 gpm, Multi-Laminar Spray, Infrared Sensor, Optima® Hardwired-Powered Deck-Mounted Mid Body Faucet.

#### **DETAILS**

• Flow Rate: 0.5 gpm (1.9 Lpm) (0.5GPM) • Spray Type: Multi-Laminar (MLM)

 Sensor Type: Infrared Mounting Type: Single Hole

• Mounting Size: Single Hole 1-1/4" to 1-1/2"

• Trim Plate: 4" (102mm) (4)

Power Supply: Plug Adapter (PLG)

• Temperature Mixer: Back-Check Tee (TEE)

• Finish: Polished Chrome (CP)

• Factory Default Timeout: 30 seconds • Factory Default Gallons per Cycle: 0.25

#### **FEATURES**

Commercial Grade, ADA Compliant, Electronic, Sensor-Activated, Brass Hand Washing Faucet with the following features:

- Sensor Range Adjustment Screw
- Troubleshooting LED Indicator Lights
- User Friendly Variable Time Out Settings
- Filtered Solenoid Valve with serviceable "Y" Strainer Filter
- Metal Throat Plate
- Vandal Resistant Spray Head with Pressure Compensating Flow Control
- Metal Jacketed Wire Protection for Sensor and Solenoid Leads
- Modular Quick-Release Sensor and Solenoid Connections

#### **ELECTRICAL SPECIFICATIONS**

- Battery Life: 3 years 8,000 cycles/month o Optional power harvesting significantly extends service life
- Sensor Range: 4"-5" (102-127mm)
- Timeout Adjustment Settings: 30s

#### **POWER SUPPLY OPTIONS**

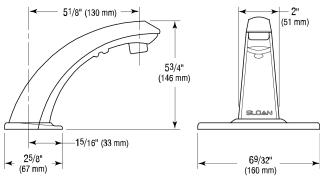
- 6VDC Plug Adapter (included with PLG models), 0362006
- 6VDC Ganged Adapter Kit (up to 6 units)(sold separately), 0362035
- 24VAC Box Transformer (included with BOX models), 0345370PK

# **VIDEOS**

Sloan Connect App®

Sloan Optima Below Deck Faucet





# **COMPLIANCES & CERTIFICATIONS**

























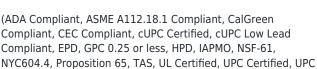












Standard)

**NOTES** 

All information contained within this document subject to change without notice.

Low Lead Compliant, WaterSense Listed, WELL Building

Looking for other variations of the ETF-880 product? View the general spec sheet with all options.

Find a matching soap dispenser for this faucet. Find a compatible sink for this faucet.

Phone: 800.982.5839 • Fax: 800.447.8329 • sloan.com



# OPTIMA® SENSOR FAUCET ETF-880-4-PLG-TEE-CP-0.5GPM-MLM-FCT

(General Model Name: ETF880-4-P CP ELECTRONIC FAUCET)

Discontinued

# **DOWNLOADS**

- Optima Smart Faucet Below Deck Installation Instructions
- Trim Plate Guide
- Faucet Spray Heads Repair and Maintenance Guide
- ETF-80/880 and EBF-85/187 Below Deck Repair and Maintenance Guide
- Additional Downloads

# **WARRANTY**

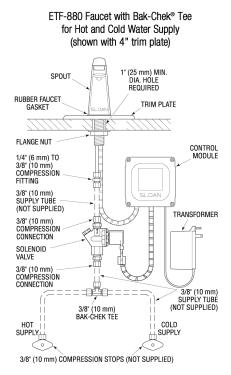
View Warranty Information

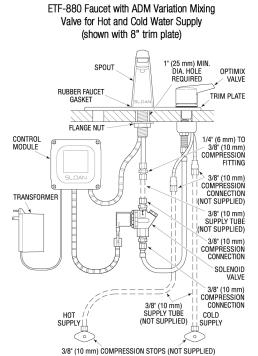


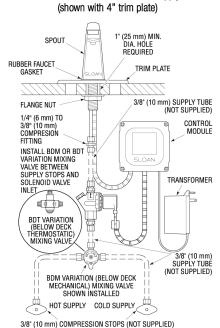
(General Model Name: ETF880-4-P CP ELECTRONIC FAUCET)

Discontinued

# **ROUGH-IN**







ETF-880 Faucet with BDM and BDT Variation Mixing

Valves for Hot and Cold Water Supply

Phone: 800.982.5839 • Fax: 800.447.8329 • sloan.com