

(General Model Name: ETF500-H-LT-BDM CP ELECTRONIC FAUCET) **Discontinued** 

## **CODE NUMBER**

3365382BT

#### DESCRIPTION

Bluetooth, Hardwired Less Transformer Power Supply, Below Deck Manual Mixing Valve, Polished Chrome Finish, 1.5 gpm, Shower Head Spray, Infrared Sensor, Optima® Hardwired-Powered Wall-Mounted Gooseneck Body Faucet.

#### **DETAILS**

• Flow Rate: 1.5 gpm (5.7 Lpm) (1.5GPM)

• Spray Type: Shower Head (SHR)

• Sensor Type: Infrared • Mounting Type: Single Hole • Mounting Size: Single Hole 1"

• Power Supply: Hardwired Less Transformer (HLT)

• Temperature Mixer: Below Deck Manual Mixing Valve (BDM)

• Finish: Polished Chrome (CP)

· Factory Default Timeout: 30 seconds • Factory Default Gallons per Cycle: 0.75

### **FEATURES**

ADA Compliant, Water Usage and Battery Strength Reporting, Wireless Settings Adjustment, Commercial Grade Faucet, Integrated Water Shut-off, Hygienic Line Flush, On-demand or Metered Activation, Self-adapting Sensor, Cast Brass Spout, Quick Connect **Fittings** 

# **ELECTRICAL SPECIFICATIONS**

• Battery Life: 3 years 8,000 cycles/month o Optional power harvesting significantly extends service life

• Sensor Range: 4"-5" (102-127mm) • Timeout Adjustment Settings: 30s

# **POWER SUPPLY OPTIONS**

- 6VDC Plug Adapter (included with PLG models), 0362006
- 6VDC Ganged Adapter Kit (up to 6 units)(sold separately), 0362035\*
- 24VAC Box Transformer (included with BOX models), 0345370PK
- \* when converting units to hardwired with battery back-up

### **VIDEOS**

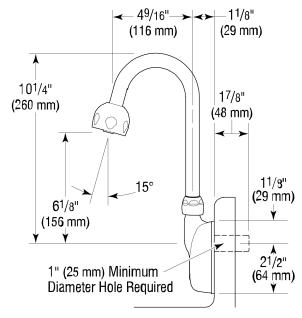
Sloan Connect App®

Sloan Optima Below Deck Faucet

### **DOWNLOADS**

- Optima Smart Faucet Below Deck Installation Instructions
- Trim Plate Guide
- Faucet Spray Heads Repair and Maintenance Guide
- ETF-500/500-S and EBF-550/550-S Below Deck Repair and Maintenance Guide





## **COMPLIANCES & CERTIFICATIONS**



























(ADA Compliant, ASME A112.18.1 Compliant, CEC Compliant, cUPC Certified, cUPC Low Lead Compliant, EPD, HPD, IAPMO, NSF-61, Proposition 65, TAS, UPC Certified, UPC Low Lead Compliant, WaterSense Listed, WELL Building Standard)

### NOTES

All information contained within this document subject to change without notice.

Looking for other variations of the ETF-500 product? View the



# OPTIMA® SENSOR FAUCET ETF-500-HLT-BDM-CP-1.5GPM-SHR-H-FCT

(General Model Name: ETF500-H-LT-BDM CP ELECTRONIC FAUCET)

Discontinued

• Additional Downloads

general spec sheet with all options.

Find a matching soap dispenser for this faucet. Find a compatible sink for this faucet.

# **WARRANTY**

**View Warranty Information** 

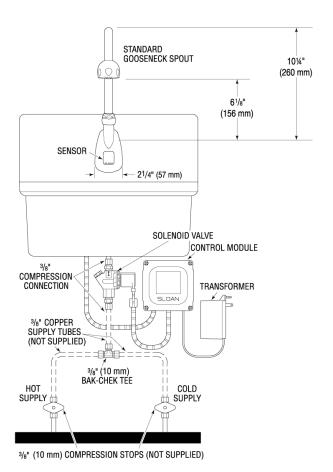


(General Model Name: ETF500-H-LT-BDM CP ELECTRONIC FAUCET)

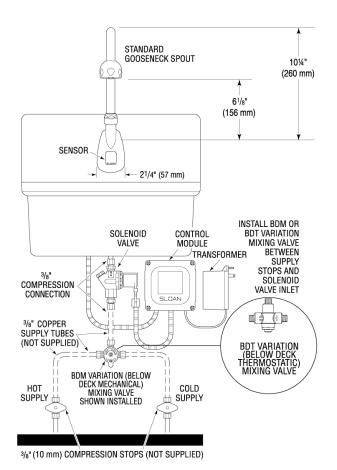
Discontinued

## **ROUGH-IN**

# ETF-500 Faucet with Bak-Chek® Tee for Hot and Cold Water Supply



# ETF-500 Faucet with BDM and BDT Variation Mixing Valves for Hot and Cold Water Supply



Phone: 800.982.5839 • Fax: 800.447.8329 • sloan.com