

ETF-660-8-HLT-TEE-CP-0.5GPM-MLM-FCT

(General Model Name: ETF660-8-LT CP ELECTRONIC FAUCET) **Discontinued**



CODE NUMBER

3365427BT

DESCRIPTION

Bluetooth, 8" Trim Plate, Hardwired Less Transformer Power Supply, Back-Check Tee, Polished Chrome Finish, 0.5 gpm, Multi-Laminar Spray, Infrared Sensor, Optima® Hardwired-Powered Deck-Mounted Low Body Faucet.

DETAILS

• Flow Rate: 0.5 gpm (1.9 Lpm) (0.5GPM)

• Spray Type: Multi-Laminar (MLM)

Sensor Type: Infrared

Mounting Type: 8" Centerset

• Mounting Size: 8" Centerset, (3-hole) 1-1/4" to 1-1/2"

• Trim Plate: 8" (203mm) (8)

• Power Supply: Hardwired Less Transformer (HLT)

• Temperature Mixer: Back-Check Tee (TEE)

• Finish: Polished Chrome (CP)

• Factory Default Timeout: 30 seconds • Factory Default Gallons per Cycle: 0.25

FEATURES

ADA Compliant, Water Usage and Battery Strength Reporting, Wireless Settings Adjustment, Commercial Grade Faucet, Integrated Water Shut-off, Hygienic Line Flush, On-demand or Metered Activation, Self-adapting Sensor, Cast Brass Spout, Quick Connect Fittings

ELECTRICAL SPECIFICATIONS

- Battery Life: 3 years 8,000 cycles/month o Optional power harvesting significantly extends service life
- Sensor Range: 8"-10" (203-254mm) • Timeout Adjustment Settings: 30s

POWER SUPPLY OPTIONS

- 6VDC Plug Adapter (included with PLG models), 0362006
- 6VDC Ganged Adapter Kit (up to 6 units)(sold separately), 0362035*
- 24VAC Box Transformer (included with BOX models), 0345370PK
- * when converting units to hardwired with battery back-up

VIDEOS

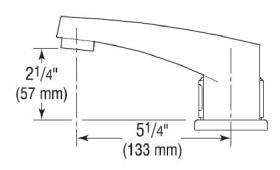
Sloan Connect App®

Sloan Optima Below Deck Faucet

DOWNLOADS

- Optima Smart Faucet Below Deck Installation Instructions
- Trim Plate Guide
- Faucet Spray Heads Repair and Maintenance Guide
- ETF-660/EBF-665 Below Deck Repair and Maintenance Guide





COMPLIANCES & CERTIFICATIONS



































(ADA Compliant, ASME A112.18.1 Compliant, CalGreen Compliant, CEC Compliant, cUPC Certified, cUPC Low Lead Compliant, EPD, GPC 0.25 or less, HPD, IAPMO, NSF-61, NYC604.4, Proposition 65, TAS, UPC Certified, UPC Low Lead Compliant, WaterSense Listed, WELL Building Standard)

NOTES

All information contained within this document subject to change without notice.

Looking for other variations of the ETF-660 product? View the general spec sheet with all options.

Find a matching soap dispenser for this faucet.

Sloan 10500 Seymour Ave, Franklin Park, IL 60131

Phone: 800.982.5839 • Fax: 800.447.8329 • sloan.com



OPTIMA® SENSOR FAUCET ETF-660-8-HLT-TEE-CP-0.5GPM-MLM-FCT

(General Model Name: ETF660-8-LT CP ELECTRONIC FAUCET)

Discontinued

• Additional Downloads

Find a compatible sink for this faucet.

WARRANTY

View Warranty Information



SLOAN

(General Model Name: ETF660-8-LT CP ELECTRONIC FAUCET)

Discontinued

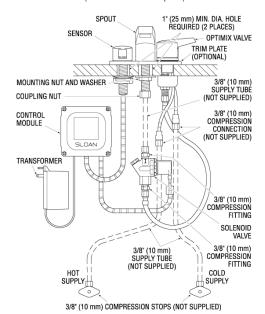
ROUGH-IN

for Hot and Cold Water Supply (shown with 4" trim plate) 1" (25 mm) MIN. DIA. HOLE REQUIRED SPOUT SENSOR (2 PLACES) TRIM PLATE (OPTIONAL) MOUNTING NUT AND WASHER COUPLING NUT 3/8" (10 mm) SUPPLY TUBE (NOT SUPPLIED) CONTROL MODULE 3/8" (10 mm) — COMPRESSION SLOAN FITTING TRANSFORMER SOLENOID VALVE 3/8" (10 mm) COMPRESSION FITTING 3/8" (10 mm) SUPPLY TUBE (NOT SUPPLIED) 3/8" (10 mm) BAK-CHEK TÉE нот COLD SUPPLY SUPPLY

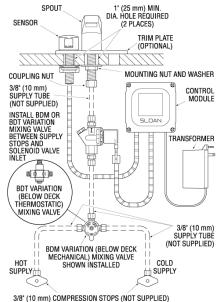
3/8" (10 mm) COMPRESSION STOPS (NOT SUPPLIED)

ETF-660 Faucet with Bak-Chek® Tee

ETF-660 Faucet with ADM Variation Mixing Valve for Hot and Cold Water Supply (shown with 4" trim plate)



ETF-660 Faucet with BDM and BDT Variation Mixing Valves for Hot and Cold Water Supply (shown with 4" trim plate)



Sloan 10500 Seymour Ave, Franklin Park, IL 60131

Phone: 800.982.5839 • Fax: 800.447.8329 • sloan.com